C06065-2015

### SECURITIES AND EXCHANGE COMMISSION SEC FORM 17-C

### CURRENT REPORT UNDER SECTION 17 OF THE SECURITIES REGULATION CODE AND SRC RULE 17.2(c) THEREUNDER

1. Date of Report (Date of earliest event reported)

Nov 10, 2015

2. SEC Identification Number

11840

3. BIR Tax Identification No.

000-100-341-000

4. Exact name of issuer as specified in its charter

SAN MIGUEL PURE FOODS COMPANY INC.

- 5. Province, country or other jurisdiction of incorporation Philippines
- 6. Industry Classification Code(SEC Use Only)
- 7. Address of principal office

23/F The JMT Corporate Condominium, ADB Avenue, Ortigas Center, Pasig City, Metro Manila

Postal Code

1605

8. Issuer's telephone number, including area code

(632) 317-5000

9. Former name or former address, if changed since last report

N/A

10. Securities registered pursuant to Sections 8 and 12 of the SRC or Sections 4 and 8 of the RSA

Title of Each Class	Number of Shares of Common Stock Outstanding and Amount of Debt Outstanding	
Common (PF)	166,667,096	
Preferred (PFP2)	15,000,000	

11. Indicate the item numbers reported herein

Item 9. Other Events

The Exchange does not warrant and holds no responsibility for the veracity of the facts and representations contained in all corporate disclosures, including financial reports. All data contained herein are prepared and submitted by the disclosing party to the Exchange, and are disseminated solely for purposes of information. Any questions on the data contained herein should be addressed directly to the Corporate Information Officer of the disclosing party.



## San Miguel Pure Foods Company, Inc. PF

PSE Disclosure Form 4-30 - Material Information/Transactions References: SRC Rule 17 (SEC Form 17-C) and Sections 4.1 and 4.4 of the Revised Disclosure Rules

	Cuons 4.1 and 4.4 of the Revised Disclosure Rules
Subject of the Disclosure	
Investors' Briefing Materials of the Company, on the 2015 Sep Results.	
Background/Description of the I	isclosure
Please see attached.	
Other Relevant Information	
None.	
Filed on behalf by:	
Name	Zenaida Postrado
Designation	VP & Chief Finance Officer



November 10, 2015

Philippine Stock Exchange, Inc. Disclosure Department Philippine Stock Exchange Plaza Ayala Triangle, Ayala Avenue Makati City

Attention:

Ms. Janet A. Encarnacion Head - Disclosure Department

Gentlemen:

Attached are the materials for the Investors' Briefing the Miguel Group, including San Miguel Pure Foods Company Inc., on the Group's year to date September 2015 Results.

Very truly yours,

ALEXANDRA B. TRILLANA Corporate Secretary



23rd Flr., The JMT Corporate Condominium, ADB Avenue 1605 Ortigas Center, Pasig City, Metro Manila, Philippines Tel.: (632) 702-5000

Website: www.sanmiguelpurefoods.com.ph





## INVESTORS' BRIEFING









#### 2015 SEPTEMBER-YTD RESULTS

10 November 2015

## SERIES "2" PREFERRED SHARES

## ILIJAN POWER PLANT CASE



## SAN MIGUEL CORPORATION

IN BILLION PESOS	2015	2014	CHANGE
Net Sales	504.5	<i>593.5</i>	-15%
Income from Operations	58.1	47.2	23%
Net Income excluding forex	26.8	25.0	7%
EBITDA	77.5	67.2	15%



## SAN MIGUEL BREWERY INC.

IN MILLION PESOS	2015	2014	CHANGE
Net Sales	58,790	56,283	4%
Income from Operations	15,746	15,270	3%
Net Income	9,965	9,426	6%



## GINEBRA SAN MIGUEL INC.

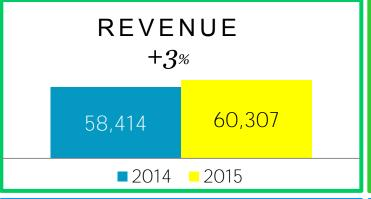
IN MILLION PESOS	2015	2014	CHANGE
Net Sales	11,487	10,628	8%
Income from Operations	396	124	218%
Net Income	9	(281)	103%

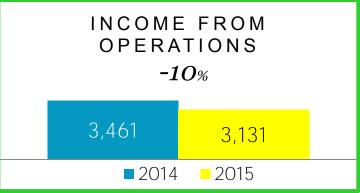


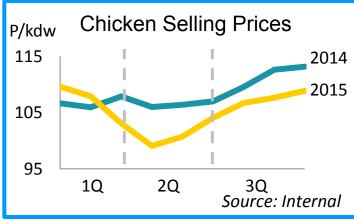
IN MILLION PESOS	3Q 2015	3Q 2014	CHANGE	9M 2015	9M 2014	CHANGE
Net Sales	26,093	25,239	3%	76,601	<i>74,415</i>	3%
Income from Operations	1,759	1,630	8%	4,499	4,327	4%
Net Income	1,091	979	11%	2,920	2,722	7% SAN

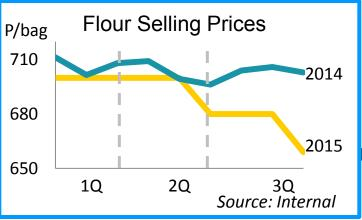
SEPTEMBER - YTD 2015

### **Agro-Industrial & Milling**







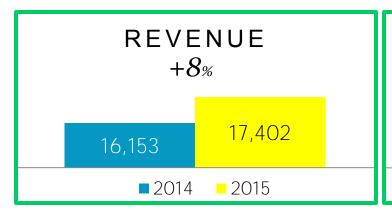


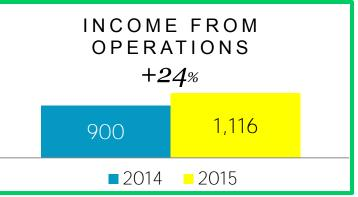
SAN

MIGÜEL

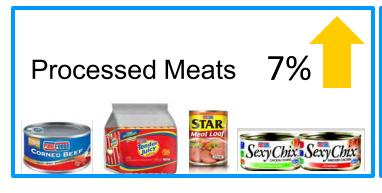
SEPTEMBER - YTD 2015

#### **Branded Value Added**





#### **Revenue Growth**

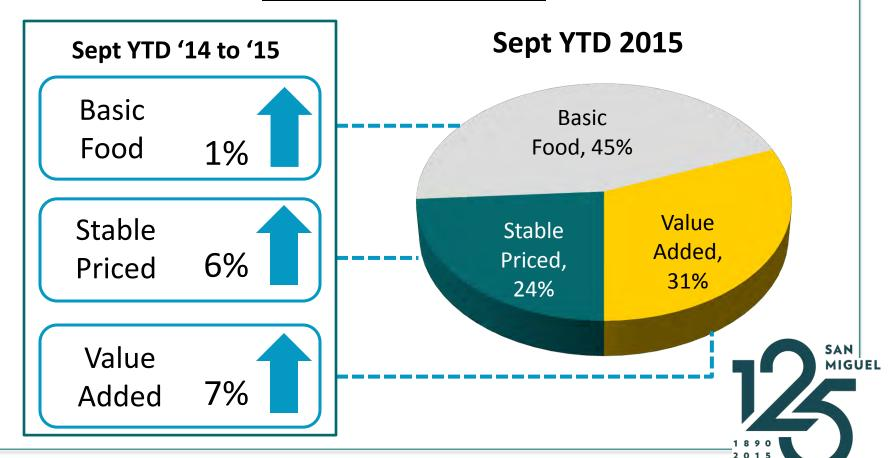




MIGÜEL

SEPTEMBER - YTD 2015

#### Sales Revenue Mix



IN MILLION PESOS	As of Sept 2015	As of Dec 2014
Total Assets	61,860	66,655
Cash	9,742	14,216
Interest-bearing Debt	7,905	13,245
Current Ratio	1.83x	1.62x
Debt-to-Equity Ratio	0.64x	0.85x
Interest-bearing Debt to Equity Ratio	0.21X	0.37x

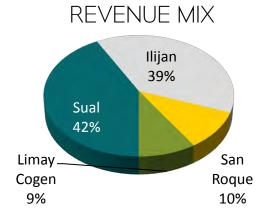
# SAN MIGUEL YAMAMURA PACKAGING GROUP

IN MILLION PESOS	2015	2014	CHANGE	
Net Sales	18,186	17,264	5%	
Income from Operations	1,709	1,576	8%	

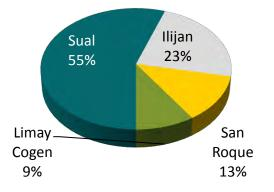


# SMC GLOBAL POWER HOLDINGS CORP.

IN MILLION PESOS	2015	2014	CHANGE	
Net Sales	58,997	65,516	-10%	
Income from Operations	19,343	21,877	-12%	









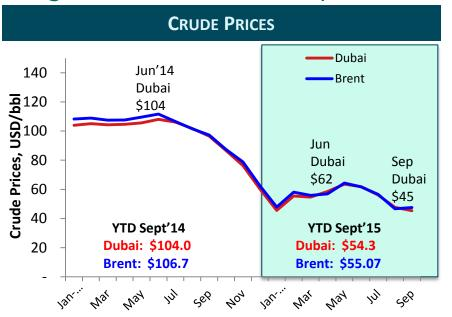
## GREENFIELD POWER PROJECTS

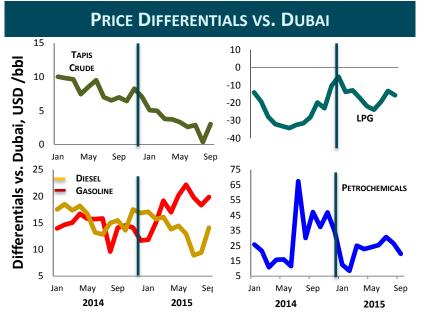




#### 

Regional Market Developments - Prices

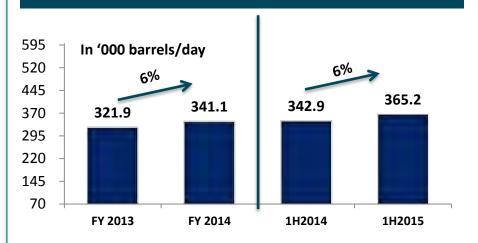




- Prolonged Period of Low Crude Prices
- Tapis, staple crude of Malaysia, Cheaper
- Gasoline & LPG Prices Healthy
- Diesel & Petchem Prices Under Pressure

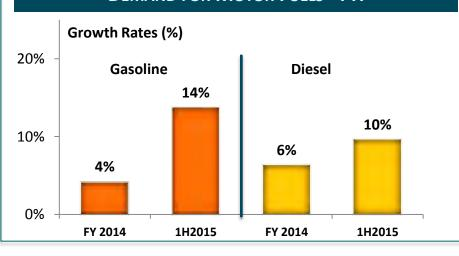
### Domestic Market Developments

#### **INDUSTRY DEMAND - PH**

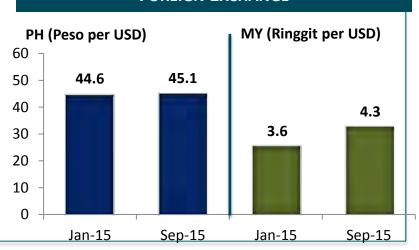


- Sustained industry growth
- Strong growth of motor fuels
- Weaker Asian currencies versus USD

#### **DEMAND FOR MOTOR FUELS - PH**

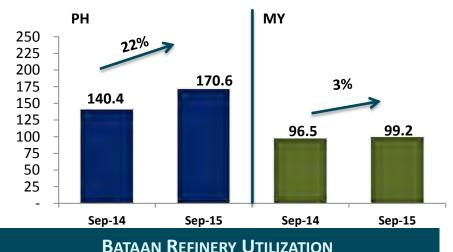


#### **FOREIGN EXCHANGE**

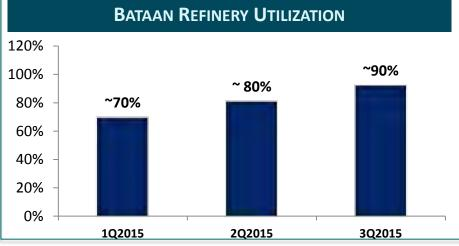


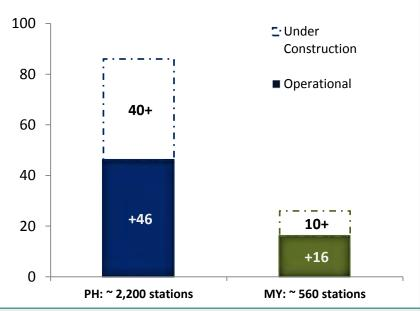
### Operating Performance

#### SALES VOLUME PERFORMANCE ('000 BARRELS/DAY)



- Robust volume performance
- Ramp-up in RMP-2 production
- On-going Service Station Expansion





IN MILLION PESOS	2015	2014	CHANGE
Net Sales	278,295	379,540	-27%
Gross Margins	23,256	15,665	48%
Rate	8.4%	4.0%	110%
Income from Operations	13,662	7,148	91%
Net Income	5,068	3,202	58%
Volume (in million barrels)	73.6	64.7	14%
			1

## SAN MIGUEL HOLDINGS CORP. - INFRASTRUCTURE

IN MILLION PESOS	2015	2014	CHANGE
Net Sales*	10,954	9,355	17%
Income from Operations*	6,411	5,462	17%
Traffic Volume (no. of vehicles)			
SLEX	269,726	242,945	11%
SKYWAY STAGES 1 AND 2	238,608	225,259	6%
STAR TOLLWAYS	39,228	32,164	22%
TPLEX	11,901	7,825	52%

<sup>\*</sup>Infrastructure tolling revenues consolidated in SMC group for the first nine months 2015 was P9.0 billion and operating income was about P5.1 billion, given consolidation of SLEX and Skyway Stages 1 and 2 only started in March.



# SAN MIGUEL HOLDINGS CORP. - INFRASTRUCTURE

### NAIA Expressway





#### Skyway Stage 3

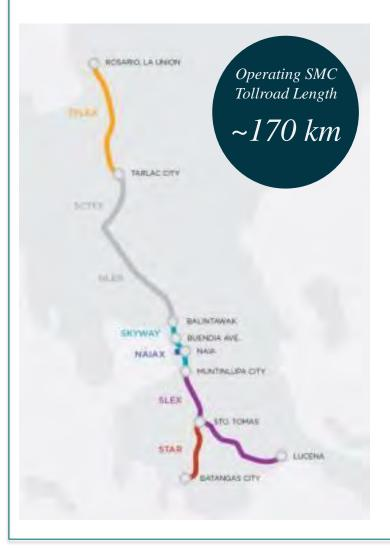


**Boracay Airport** 





## SAN MIGUEL HOLDINGS CORP.-INFRASTRUCTURE



88.85 km **TPLEX** 

93.71 km **SLEX** 

44.41 km **SKYWAY** 

41.90 km STAR TOLLWAY

5.40 km **NAIA**x

## SMC FINANCIAL POSITION

IN BILLION PESOS	Sep 2015	Dec 2014
Total Assets	1,237	1,217
Cash	195	259
Interest-bearing Debt	516	483
Current Ratio	1.38x	1.52x
Total Liabilities to Equity Ratio	2.24x	2.12x
Interest-bearing Debt to Equity Ratio	1.35x	1.24X SAN MIGUEL
Net-Debt-to-EBITDA	2.81x	2.36x



## THANK YOU

#### Visit our websites:

San Miguel Corporation www.sanmiguel.com.ph

San Miguel Brewery Inc. www.sanmiguelbrewery.com.ph

Ginebra San Miguel Inc. www.ginebrasanmiguel.com

San Miguel Pure Foods Co. Inc. www.sanmiguelpurefoods.com

Petron Corporation www.petron.com

#### Contact us:

SMC Investor Relations +632 632 3752 / +632 632 3422