SEC FORM 17-C

CURRENT REPORT UNDER SECTION 17 OF THE SECURITIES REGULATION CODE AND SRC RULE 17.2(c) THEREUNDER

1. Date of Report (Da	ate of earliest event reported)			
Nov 10, 2014				
2. SEC Identification	Number			
11840				
3. BIR Tax Identificat	ion No.			
000-100-341-000)			
4. Exact name of issu	uer as specified in its charter			
SAN MIGUEL PL	JRE FOODS COMPANY INC.			
5. Province, country of	or other jurisdiction of incorporation			
Philippines				
6. Industry Classifica	tion Code(SEC Use Only)			
7. Address of principa				
	23/F The JMT Corporate Condominium, ADB Avenue, Ortigas Center, Pasig City			
Postal Code 1605				
	number, including area code			
(632) 702-5000				
· · · ·	ormer address, if changed since last report			
N/A				
-	red pursuant to Sections 8 and 12 of the SRC or Sections 4 and 8 of the RSA			
<u> </u>	•			
Title of Each Class	Number of Shares of Common Stock Outstanding and Amount of Debt Outstanding			
Common	166,667,096			
Preferred	15,000,000			
	11. Indicate the item numbers reported herein			
Item 9. Other Eve	ents			

The Exchange does not warrant and holds no responsibility for the veracity of the facts and representations contained in all corporate disclosures, including financial reports. All data contained herein are prepared and submitted by the disclosing party to the Exchange, and are disseminated solely for purposes of information. Any questions on the data contained herein should be addressed directly to the Corporate Information Officer of the disclosing party.



San Miguel Pure Foods Company, Inc. PF

PSE Disclosure Form 4-30 - Material Information/Transactions References: SRC Rule 17 (SEC Form 17-C) and Sections 4.1 and 4.4 of the Revised Disclosure Rules

Subject of the Disclosure

Investors' Briefing Materials of the SMC Group, including SMPFC, on the Group's 2014 September YTD Results.

Background/Description of the Disclosure

Please see attached.

Other Relevant Information

None.

Filed on behalf by:

Name	Zenaida Postrado
Designation	VP & Chief Finance Officer



November 10, 2014

Philippine Stock Exchange, Inc. Disclosure Department Philippine Stock Exchange Plaza Ayala Triangle, Ayala Avenue Makati City

Attention:

Ms. Janet A. Encarnacion Head – Disclosure Department

Gentlemen:

Attached are the materials for the Investors' Briefing of the San Miguel Group, including San Miguel Pure Foods Company, Inc., on the Group's year to date September 2014 Results.

Very truly yours, Angleng-till

ALEXANDRA B. TRILLANA Corporate Secretary

San Miguel Pure Foods Company, Inc. 23rd Flr., The JMT Corporate Condominium, ADB Avenue Ortigas Center, Pasig City, Metro Manila, Philippines 1605 Tel. No.: (632) 702-5000 Fax No.: (632) 634-1801 Website: www.sanmiguelpurefoods.com.ph





INVESTORS' BRIEFING SEPTEMBER – YTD 2014 RESULTS










SEPTEMBER - YTD

	IN BILLIONS OF PESOS	2014	2013	CHANGE
	NET SALES	598.7	543.6	10%
	INCOME FROM OPERATIONS	46.7	46.0	2%
	NET INCOME BEFORE NON- CONTROLLING INTERESTS	23.2	17.7	31%
	NET INCOME ATTRIBUTABLE TO THE EQUITY HOLDERS OF THE PARENT COMPANY	13.2	7.5	74%
	EBITDA	67.2	62.4	8%

SAN MIGUEL BREWERY

SEPTEMBER - YTD



IN MILLION PESOS	2014	2013	CHANGE
NET SALES	56,283	53,624	5%
INCOME FROM OPERATIONS	15,270	15,371	-1%
VOLUME (MIL CASES)	152.6	147.6	3%



INC.

GINEBRA SAN MIGUEL INC.

SEPTEMBER - YTD

IN MILLION PESOS	2014	2013	CHANGE
NET SALES	10,628	9,911	7%
INCOME FROM OPERATIONS	124	(869)	114%
VOLUME (MIL CASES)	15.0	14.7	2%
		- -	

SAN MIGUEL



SAN MIGUEL

PURE FOODS CO. INC.

SEPTEMBER-YTD

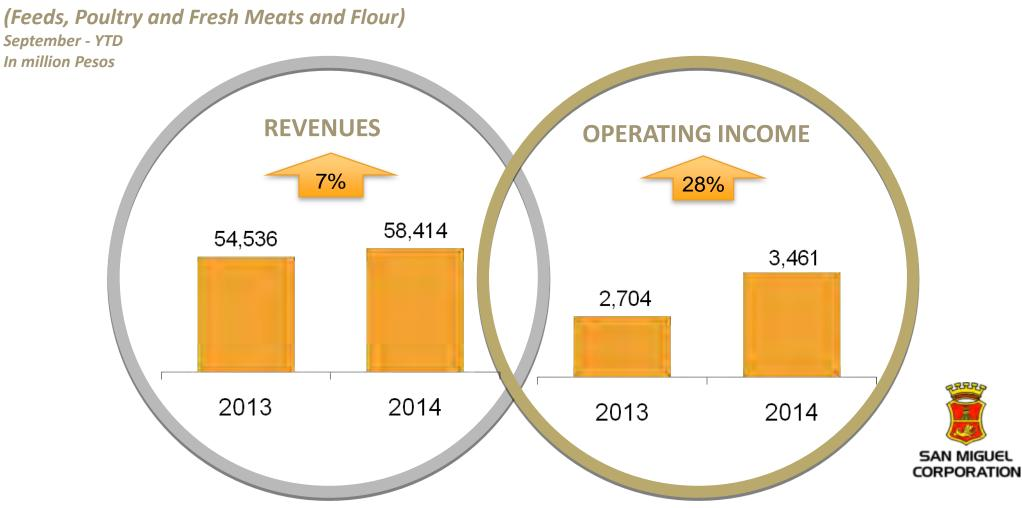


IN MILLION PESOS	2014	2013	CHANGE
NET SALES	74,415	71,413	4%
INCOME FROM OPERATIONS	4,327	3,667	18%
		:	

CORPORATION

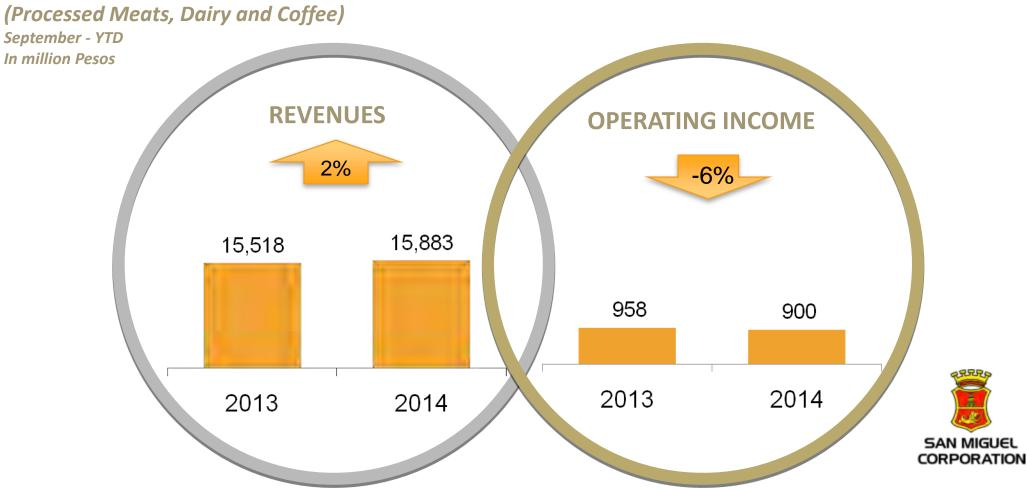
SAN MIGUELPURE FOODSCO. INC.

AGRO & MILLING BUSINESSES



SAN MIGUELPURE FOODSCO. INC.

BRANDED VALUE-ADDED BUSINESSES



SAN MIGUEL YAMAMURA

PACKAGING CORP.



SEPTEMBER-YTD

IN MILLION PESOS	2014	2013	CHANGE
NET SALES	17,264	17,714	-3%
INCOME FROM OPERATIONS	1,576	1,485	6%



SMC GLOBAL POWER

SEPTEMBER-YTD



IN MILLION PESOS	2014	2013	CHANGE
NET SALES	65,516	55,060	19%
INCOME FROM OPERATIONS	21,877	15,765	39%
OFFTAKE VOLUME (['] 000 GWH)	13.0	12.5	4%



SMC GLOBAL POWER



LIMAY 2x150 MW POWER PLANT

On-going construction



SMC GLOBAL POWER



MALITA 2x150 MW POWER PLANT

On-going construction





SEPTEMBER-YTD



IN MILLION PESOS	2014	2013	CHANGE
NET SALES	379,540	335 <i>,</i> 933	13%
INCOME FROM OPERATIONS	6,903	9,515	-27%
VOLUME (million barrels)	64.7	60.2	7%



PETRON CORP.



RMP2

On-going commissioning and production ramp-up



PETRON CORP.



PETRON CORP.

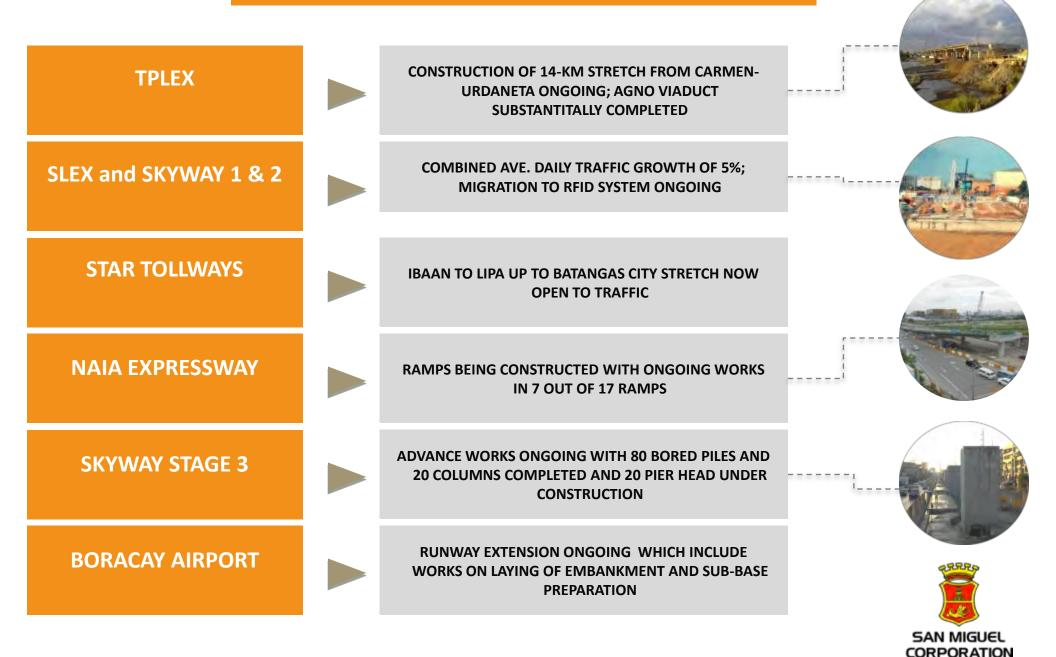
PETRON PREFERRED SHARES OFFERING



- Offer size of P7B with oversubscription of P3B
- Price at P1,000 per share
- Series 2A 5 years with 6.3% dividend rate
- Series 2B 7 years with 6.8583%
 dividend rate
- Listed in PSE November 3



INFRASTRUCTURE





FINANCIAL

POSITION

AS OF SEPTEMBER 30, 2014

TOTAL ASSETS: P1,231 B

CASH: P238 B

INTEREST-BEARING DEBT: P461 B

CURRENT RATIO: 1.60X

DEBT-TO-EQUITY: 2.19X

INTEREST-BEARING-DEBT-TO-EQUITY: 1.19X

NET-DEBT-TO-EBITDA: 2.50X



THANK YOU PLEASE VISIT OUR WEBSITES:

