C03308-2018

## SECURITIES AND EXCHANGE COMMISSION SEC FORM 17-C

#### CURRENT REPORT UNDER SECTION 17 OF THE SECURITIES REGULATION CODE AND SRC RULE 17.2(c) THEREUNDER

1. Date of Report (Date of earliest event reported)

May 10, 2018

2. SEC Identification Number

11840

3. BIR Tax Identification No.

000-100-341-000

4. Exact name of issuer as specified in its charter

SAN MIGUEL FOOD AND BEVERAGE, INC.

5. Province, country or other jurisdiction of incorporation

Philippines

6. Industry Classification Code(SEC Use Only)

7. Address of principal office

23/F The JMT Corporate Condominium, ADB Avenue, Ortigas Center, Pasig City, Metro Manila

Postal Code

1605

8. Issuer's telephone number, including area code

(632) 317-5000

9. Former name or former address, if changed since last report

N/A

10. Securities registered pursuant to Sections 8 and 12 of the SRC or Sections 4 and 8 of the RSA

Title of Each Class	Number of Shares of Common Stock Outstanding and Amount of Debt Outstanding	
COMMON (FB)	1,666,670,960	
PREFERRED (FBP2)	15,000,000	

11. Indicate the item numbers reported herein

Item 9. Other Events

The Exchange does not warrant and holds no responsibility for the veracity of the facts and representations contained in all corporate disclosures, including financial reports. All data contained herein are prepared and submitted by the disclosing party to the Exchange, and are disseminated solely for purposes of information. Any questions on the data contained herein should be addressed directly to the Corporate Information Officer of the disclosing party.



#### San Miguel Food and Beverage, Inc.

**FB** 

PSE Disclosure Form 4-30 - Material Information/Transactions

# References: SRC Rule 17 (SEC Form 17-C) and Sections 4.1 and 4.4 of the Revised Disclosure Rules Subject of the Disclosure Investors' Briefing Materials of the SMC Group, including SMFB, on the Group's 2018 First Quarter Results. Background/Description of the Disclosure Please see attached. Other Relevant Information None. Filed on behalf by: Name Zenaida Postrado Designation VP & Chief Finance Officer



May 10, 2018

Philippine Stock Exchange, Inc. 9th Floor, PSE Tower 28th Street cor. 5th Avenue BGC Taguig City

Attention:

MR. JOSE VALERIANO B. ZUÑO OIC-Head – Disclosure Department

Gentlemen:

Attached are the materials for the Investors' Briefing the Miguel Group. including San Miguel Pure Foods Company Inc., on the Group's 2018 First Quarter Results.

Very truly yours,

ALEXANDRA B. TRILLANA
Corporate Secretary



23rd FIr., The JMT Corporate Condominium, ADB Avenue 1605 Ortigas Center, Pasig City, Metro Manila, Philippines Tel. No.: (632) 317-5000

Website: www.sanmiguelpurefoods.com.ph





# INVESTORS' BRIEFING

2018 FIRST QUARTER RESULTS

May 10, 2018











## SAN MIGUEL CORPORATION

FIRST QUARTER 2018

IN MILLION PESOS	1Q2018	1Q2017	CHANGE
Net Sales	234,347	195,762	20%
Income from Operations	32,687	27,513	19%
Net Income	15,609	13,828	13%
Recurring Net Income	19,364	14,832	31%
EBITDA	41,462	35,458	17%





## SAN MIGUEL BREWERY INC.

FIRST QUARTER 2018

IN MILLION PESOS	1Q2018	1Q2017	CHANGE
Net Sales	29,814	25,364	18%
Income from Operations	8,313	6,677	25%
Net Income	5,672	4,491	26%





# GINEBRA SAN MIGUEL INC. FIRST QUARTER 2018

IN MILLION PESOS	1Q2018	1Q2017	CHANGE
Net Sales	6,359	5,136	24%
Income from Operations	478	303	58%
Net Income	255	129	97%





IN MILLION PESOS	1Q2018	1Q2017	CHANGE
Net Sales	29,824	26,661	12%
Income from Operations	2,161	2,069	4%
Net Income	1,361	1,465	-7%



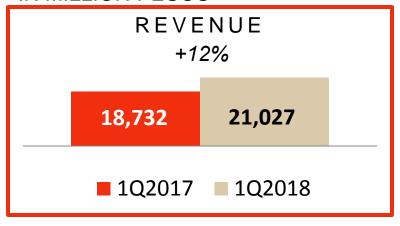


# SAN MIGUEL FOOD AND BEVERAGE, INC.

FIRST QUARTER 2018

#### **Poultry & Fresh Meats and Feeds**

#### IN MILLION PESOS













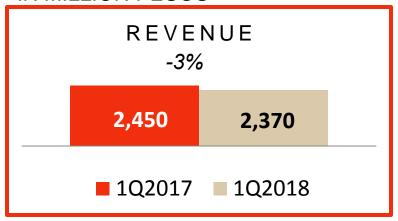


# SAN MIGUEL FOOD AND BEVERAGE, INC.

FIRST QUARTER 2018

#### **Flour Milling**

#### IN MILLION PESOS





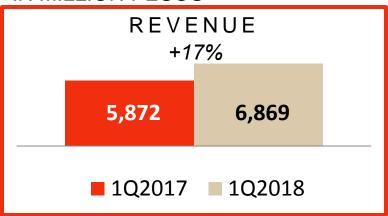






#### **Branded Value-Added**

#### IN MILLION PESOS













#### **New product placements**





















#### 'Wet market dressing'







## SAN MIGUEL FOOD AND BEVERAGE, INC.

FIRST QUARTER 2018
Expansion plans







## SAN MIGUEL PACKAGING GROUP SAN MIGUEL YAMAMURA FIRST QUARTER 2018

IN MILLION PESOS	1Q2018	1Q2017	CHANGE
Net Sales	8,557	6,839	25%
Income from Operations	794	632	26%



# SMC GLOBAL POWER HOLDINGS CORP. SMC GLOBAL POWER FIRST QUARTER 2018

IN MILLION PESOS	1Q2018	1Q2017	CHANGE
Net Sales	24,661	19,353	27%
Income from Operations	7,991	6,040	32%







IN MILLION PESOS	1Q2018	1Q2017	CHANGE
Net Sales	129,112	106,412	21%
Income from Operations	8,796	8,858	-1%
Net Income	5,786	5,555	4%
Volume (in thousand barrels)	26,558	26,602	0%





#### I SMC INFRASTRUCTURE

# SMC INFRASTRUCTURE FIRST QUARTER 2018

IN MILLION PESOS	1Q2018	1Q2017	CHANGE
Net Sales	5,888	5,326	11%
Income from Operations	3,114	2,563	22%







IN BILLION PESOS	As of March 2018	As of December 2017
Total Assets	1,581	1,380
Cash	237	206
Interest –bearing Debt	721	549
Current Ratio	1.37x	1.40x
Total Liabilities to Equity Ratio	2.25x	1.93x
Interest-bearing Debt to Equity Ratio	1.48x	1.17x
Net-Debt-to-EBITDA	2.68x	1.83x



## THANK YOU.

#### **VISIT OUR WEBSITES**

San Miguel Corporation

San Miguel Brewery Inc.

Ginebra San Miguel Inc.

San Miguel Food and Beverage, Inc.

Petron Corporation

SMC Global Power Holdings Corp.

- www.sanmiguel.com.ph

- www.sanmiguelbrewery.com.ph

- www.ginebrasanmiguel.com

- www.sanmiguelpurefoods.com

- www.petron.com

- www.smcglobalpower.com.ph

#### **CONTACT US**

SMC Investor Relations +632 632 3752

+632 632 3422











